Bootstrapped Durbin– Watson Test of Autocorrelation for Small Samples

Jesmin Akter

Assistant Professor, Faculty of Business, ASA University Bangladesh, Bangladesh

crossref

• •

BY NC

DOI prefix 10.15590/abcjar

ABSTRACT

The Durbin-Watson (DW) test is the most widely used test for autocorrelation of a first order in regression analysis. The critical value of DW test depends on X matrix. As a result, the DW test statistic falls sometime in the inconclusive region. For large sample, the DW test can be used for normal distribution. In this paper, we proposed a bootstrap critical value for small sample and compared the power properties with other procedures. Monte-Carlo study shows that the bootstrapped DW test performs better than the usual DW test with the help of power.

JEL Classification Codes: C12, C1

Keywords: Bootstrap, Durbin-Watson test, Autocorrelation, Recursive Bootstrap

 10/20/2014
 Source of Support: Nil, Conflict of Interest: Declared.

 How to Cite: Akter J. 2014. Bootstrapped Durbin– Watson Test of Autocorrelation for Small Samples ABC Journal of Advanced Research, 3, 68-72.

This article is is licensed under a Creative Commons Attribution-NonCommercial 4.0 International License. Attribution-NonCommercial (CC BY-NC) license lets others remix, tweak, and build upon work non-commercially, and although the new works must also acknowledge & be non-commercial.

INTRODUCTION

In time series or econometric analysis, our aim is to forecast or predict future behavior of variables. It is to estimate the unknown parameters of the model for making the predictions of the natures of variables. But the estimates of the parameters may be inefficient if the error term of the model does not follow certain assumptions. The assumption of the model may not justify in all cases. Usually, autocorrelation problem arises in time series data. If we used in usual testing procedure despite autocorrelation whatever conclusion may be mislead. Thus, it is necessary to detect the existence of autocorrelation in a given series at the initial stage.

The Durbin-Watson (DW) test is the most widely used test for autocorrelation in regression model. But, this test has certain limitations, such as:

- Critical value depends on X-matrix, which leads to "indeterminate range".
- Only applicable for first order autocorrelation,
- Not suitable for dynamic model.

Durbin-Watson (DW) test is not applicable for small samples. In a case of small sample, DW test cannot be applied and in such a situation bootstrap procedure may be a solution to this problem. In this paper, we propose a bootstrapped DW-type test and compare the power properties by Monte-Carlo simulation.

The plan of this paper is as follows: In next section, discuss the model and hypothesis for testing first order autocorrelation. Third section discusses the techniques of bootstrapped

Asian Business Consortium, USA | ABC-JAR

DW statistic. In the section four, discuss the Monte-Carlo simulation study. Simulation study is carried out in section five.

MATERIALS AND METHODS: MODEL AND HYPOTHESIS

The model

Let us, consider the following regression model $Y = \beta X + u$ (1) Where, *Y* and *u* are $(n \times 1), X$ is $(n \times k), \beta$ is $(k \times 1)$ and *n* denotes the number of observations. The disturbance vector, *u* is normally distributed with E(u) = 0 and $E(uu') = \Omega$, Ω is positive definite. We assume that the disturbance term follows a stationary AR(1) process of the form

 $u_t = \rho u_{t-1} + \epsilon_t$, where, $\epsilon_t \sim NID(0, \sigma^2)$

Hypothesis

In order to test the autocorrelation in linear regression model as defined in (1) with disturbance term u, which follows an AR (1) process of the form (2), the hypothesis are as follows:

 $H_0: \rho = 0$ against $H_a: \rho > 0$

BOOTSTRAP DW (BDW) TESTS FOR AUTOCORRELATION

Many research work have been conducted considering bootstrapped based solution of the problem of autocorrelation. (Jeong and Chung (2001), MacKinon, G. J. (2005)). Davidson and Mackinnon (2002) applied a recursive bootstrap procedure to test of autocorrelation in the presence of lagged dependent variables. Their simulation results show that the bootstrap would be a useful tool for autocorrelation tests. The empirical sizes of bootstrap tests are acceptable, if not perfect. The power of a 'parametric' bootstrap test is closed to the nearest one except in some abnormal cases with a small number of observations. (Abrahamse, A. P. J. and Koerts (1969)).

In this study suggest a bootstrap test for autocorrelation, is called 'Bootstrapped DW(BDW) test'. Firstly, BDW test uses the critical values from the empirical bootstrap distribution and eliminates the indeterminate range of the DW test. Elimination of the inconclusive range expected to improve the power of the DW test. Secondly, the BDW test is robust to distributional assumptions. The (d_L, d_U) adjustment as well as the other approximated test procedures based on the normality assumption. Bootstrap utilizes the information embedded in a given finite sample; bootstrapping is expected to provide better finite sample properties then the asymptotic testing procedure.

It's not a question how much accurate the bootstrap DW statistics. One decide how to resample the data, how to construct the empirical distribution, whether to construct the empirical distribution under the null hypothesis or under the alternative hypothesis (i.e. at a given sample), etc. We apply the following recursive bootstrap procedure to the DW statistic.

- i. Estimate $\hat{\beta}$ of equation (1) by OLS and compute \hat{u} .
- ii. Estimate $\hat{\rho}$ of equation (2) by OLS and compute $\hat{\epsilon}$.
- iii. Resample $\hat{\varepsilon}$ to construct a bootstrap residual vector ε^* .
- iv. Recursively construct a bootstrap residual vector u^* by equation (2). At this stage, to impose the null hypothesis $H_0: \rho = 0$. As a result, u^* becomes identical to ε^* .
- v. Using X and u^* create the 'fake' data by y^* by equation (1).
- vi. Using X and y^* we recomputed the DW statistic d^* .
- vii. Repeat step (III)-(VI) to construct the empirical distribution of *d**.

(2)

viii. We reject the null hypothesis when $d > d_j^*$. The bootstrap critical value c_{α}^* is the $(1 - \alpha)$ quintile of the d_j^* . This is simply a number $(1 - \alpha)^*B$ in the list of d_j^* , sorted from smallest to largest.

MONTE-CARLO SIMULATION

To verify the finite sample performance of the bootstrap tests suggested in this paper, perform a Monte-Carlo study. We consider the three alternative tests for autocorrelation in the regression model: the original DW test, the BDW test and the Asymptotically DW (ADW) test. (see, for example, Gujarati (2003, pp471-472)).

The regression model (1) along with the first order error structure (2) is used in the simulation study. We consider a hypothesis of the form $H_0: \rho = 0$ against $H_a: \rho > 0$. In Monte-Carlo simulation, all β 's are set to 1, and the X's are created by random picks from an uniform distribution over the range 0 to 1. The white noise error ϵ_t is a standard normal. The degree of autocorrelation is controlled by changing the value of ρ . In this study considered 10 different values of ρ : 0.0, 0.1,...,0.9 and seven different sample sizes; 10,15, 20,30,50, 100, and 200. The number of bootstrap replication is set to 200, and the number of simulation is 1000. The normal size of the tests is set to 0.05.

RESULTS AND DISCUSSION

Table 1 and 2 present the Monte-Carlo study and the visual inspection of the results are shown in figure 1 and 2. Table 1 and table 2 represent size and power of the three different types of DW test discussed in this paper for n=15 and n=20. Figure 1-2 present the power of three tests of result included in table 1-2. The vertical axis of the figures measures the power of three tests, and the horizontal axis represents the value of ρ .

From the results, it is observed several important implications. First, the original DW test has unacceptable small sample properties. The power of the DW test is not satisfactory when (n-k) is small. For example, when n=20 and k=10, the power of DW is 0.204, when n=10, and k=3, the power is 0.185 and when n=15, k=10, the power is as low as 0.075 even for $\rho = 0.9$.

But the BDW test shows better finite sample properties then DW test. For example, when n=20, and k=10, the power of BDW is 1.0, when n=10, and k=3, the power is 0.994 and when n=15, and k=10, the power is 0.813 for $\rho = 0.9$. These powers are always higher than the power of the DW and ADW.

It is evident from the tables and all figures that the power of BDW test is always higher than the usual DW test including Asymptotic DW test for different values of n and ρ considered in this study.

CONCLUSIONS

In this paper, a bootstrap Durbin Watson test has been proposed. Monte-Carlo study indicates that the bootstrap test show higher power than the existing DW and ADW tests for small sample.

REFERENCES

Abrahamse, A. P. J and Koerts (1969). A comparison between the power of the Durbin Watson test and the power of the BLUS test, Journal of Statistical Association, 64,938-948.

Basak, T., Rois, R., and Majumder, A. K. (2003) One sided version of the Brush-Godfrey test for testing Higher -order Autocorrelation-A distance based approach, Role of the Statistician in Achieving the Millennium Development Goals, conference papers, *Bangladesh Statistical Association*.

Canjels, E. (2002). A Permutation Version of the Durbin-Watson Test for Serial Correlation, *Working Paper*, New School University, New York.

Draper, N. R., and Smith, H. (1966). Applied Regression Analysis, John Wiley and Sons, New York.

- Durbin, J., and Watson, G. S. (1971). Testing for serial correlation in least squares regression, Econometrics, 58, 1-19.
- Gujarati, D. N. (2003). Basic Econometrics, 4th edition, McGraw Hill, New York.
- Leong, J. and Chung, S. (2001). Bootstrap test for autocorrelation, Computational Statistics and Data Analysis, 38 (1), 49-69.
- MacKinon, G. J. (2002). Bootstrap inference in econometrics, Canadian Journal of 615-645.
- MacKinon, G. J. (2005). Bootstrap methods in econometrics, *working paper*, Department of Economics, Queen's University, Canada.
- Majumder, A. K. (1999). One sided and partially one sided hypothesis testing in econometrics, An unpublished thesis, Monash University, Australia.
- Shively, T. S., Ansley, C. F. and Kohn, R. (1990). Fast evaluation of the distribution of the Durbin-Watson and other invariant test statistics in time series regression, Journal of American Statistical Association, 85, 676-685.

APPENDIX A

TABLE1: SIZE AND POWER OF THE ORIGINAL DW, BDW AND ASYMPTOTIC DW TESTS WHEN n=15, α =.05, ρ >0

k	Test	Size Power									
	ρ	0.0	0.1	0.2	0.3	0.4	0.5	0.6	0.7	0.8	0.9
	DW	0.049	0.063	0.079	0.101	0.169	0.201	0.318	0.418	0.504	0.611
3	BDW	0.049	0.074	0.181	0.362	0.568	0.789	0.903	0.960	0.983	0.994
	ADW	0.05	0.074	0.127	0.186	0.259	0.309	0.416	0.553	0.629	0.723
	DW	0.049	0.045	0.067	0.071	0 .087	0.113	0.158	0.203	0.231	0.255
5	BDW	0.049	0.058	0.099	0.180	0.294	0.430	0.565	0.661	0.730	0.810
	ADW	0.05	0.063	0.104	<mark>0</mark> .122	0.153	0.185	0.252	0.303	0.326	0.366
	DW	0.049	0.041	0.050	0.066	0.072	0.067	0.055	0.084	0.072	0.075
10	BDW	0.049	0.208	0.522	0.809	0.937	0.981	0.992	0.996	0.996	0.982
	ADW	0.05	0.05 <mark>6</mark>	0.078	0.092	0.105	0.102	0.106	0.117	0.108	0.106

TABLE2: SIZE AND POWER OF THE ORIGINAL DW, BDW AND ASYMPTOTIC DW TESTS WHEN n=20, α=.05, ρ>0

k	Test	Size					Power					
	ρ	0.0	0.1	0.2	0.3	0.4	0.5	0.6	0.7	0.8	0.9	
	DW	0.049	0.067	0.098	0.156	0.260	0.372	0.526	0.669	0.786	0.872	
3	BDW	0.049	0.125	0.354	0.646	0.864	0.964	0.992	0.998	0.999	0.999	
	ADW	0.05	0.084	0.152	0.266	0.341	0.485	0.615	0.735	0.838	0.914	
	DW	0.049	0.049	0.079	0.126	0.171	0.255	0.343	0.464	0.540	0.648	
5	BDW	0.049	0.104	0.250	0.498	0.717	0.868	0.955	0.968	0.992	0.998	
	ADW	0.05	0.071	0.132	0.212	0.270	0.367	0.450	0.572	0.667	0.775	
	DW	0.049	0.058	0.065	0.074	0.077	0.104	0.115	0.153	0.157	0.204	
10	BDW	0.049	0.487	0.689	0.802	0.899	0.942	0.978	1	1	1	
	ADW	0.05	0.063	0.080	0.110	0.120	0.153	0.183	0.226	0.262	0.291	

APPENDIX B

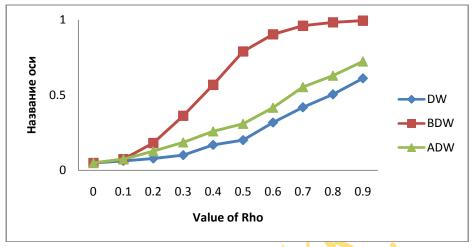


Figure 1: Illustration of the power curve of DW, and ADW test when n=15, k=3, with the proposed Bootstrapped based Durbin-Watson (BDW) test.

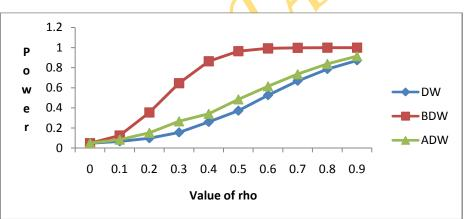



Figure 2: Illustration of the power curve of DW, and ADW test when n=15, k=3, with the proposed Bootstrapped based Durbin-Watson (BDW) test.

ABC-JAR!!!

"Speedy publication service, Online archives, Paperless, web-based peer review system, Open access policy, Indexing in world known citation databases, Global circulation, Broad international readership and authorship, Online submission system, Minimum publication charge"





- 3900 Woodhue Place, Alexandria, VA 22309, USA
- Off Pantai Dalam, Kuala Lampur, Malaysia
- Rd 4, Shyamoli, Dhaka-1207, Bangladesh

www.abcreorg.weebly.com / www.abcjournals.net

Asian Business Consortium (ABC) is a multi-disciplinary research, training, publishing, digital library supporting and service house. Though founded in 2010 as the Business and Computing organization of Asia, it was reconstituted as the ABC in 2011. It has been working for creating and nurturing talents in USA, Malaysia and Bangladesh since its inception. The objectives of consortium are solely centered round the welfare and humane attitude of the founders who enthusiastically took up this noble cause and materialized it with a view to promote research and educational activities for the encouragement of scholars to develop their knowledge, to publish their analysis oriented scientific researches in international Journals, books, the task of organizing workshops, seminars, conferences, training, personality development programs and allied services.

In addition to research activities, ABC provides a good number of scholarships to the poor and meritorious students at various levels of education throughout the world. It plays an important role in the field of research by funding research projects and publishing the research papers. This consortium will unquestionably become the mouth-piece of the dark horses and unacknowledged scholar whose endowed and commendable contributions shall be provided an outlet keeping in mind the greater good of the larger society of the world.

ABC runs the following international referred journals for creating a platform to share the thoughts of professionals, scholars and academicians throughout the world.

ABC Publications (ABC Journals)

- Asian Accounting and Auditing Advancement (4A Journal)
- Asian Business Review (ABR)
- Asian Journal of Applied Sciences and Engineering (AJASE)
- Global Disclosure of Economics and Business (GDEB)
- ABC Journal of Advanced Research (ABC-JAR)
- International Journal of Reciprocal Symmetry and Theoretical Physics (IJRSTP)
- American Journal of Trade and Policy (AJTP)
- Asian Journal of Humanity, Art and Literature (AJHAL)
- Malaysian Journal of Medical and Biological Research (MJMBR)
- Asia Pacific Journal of Energy and Environment (APJEE)
- Engineering International (EI)
- ABC Research Alert (Online)

Each journal home page provides specific information for potential authors and subscribers. Open access policy, the quick review process, rich editorial boards and quality publications have already made ABC Journals unique. **ABC Journals** are published under the direct supervisions of renowned academicians of the world.

Collaboration in Conference: ABC considers high-quality conference papers for publication. Please contact us for detailed information.

Collaboration in Publishing: If you like to start writing a book, propose a new journal or advertise in ABC journals, please feel free to contact us.

